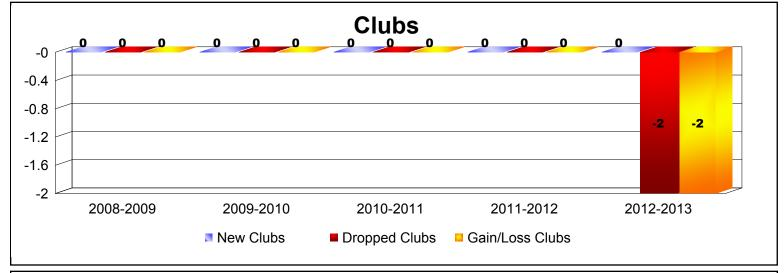
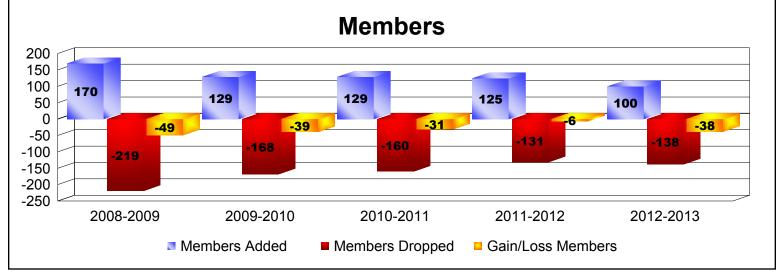
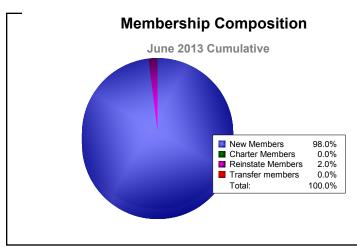
District 332 E

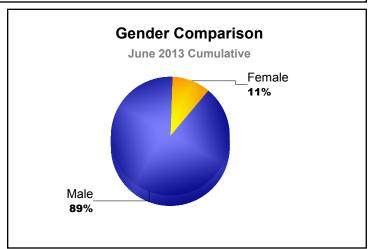
As of June 2013 Cumulative

Year	New Clubs	Dropped Clubs	Gain/ Loss Clubs	New Members	Charter Members	Reinstate Members	Transfer Members	Total Member Added	Total Members Dropped	Gain/ Loss Members
2008-2009	0	0	0	164	0	5	1	170	-219	-49
2009-2010	0	0	0	125	0	3	1	129	-168	-39
2010-2011	0	0	0	125	0	2	2	129	-160	-31
2011-2012	0	0	0	124	0	1	0	125	-131	-6
2012-2013	0	-2	-2	98	0	2	0	100	-138	-38
Average	0	0	0	127	0	3	1	131	-163	-33









MBR0065 Page 1 of 1 9/12/2013 11:20:03AM